The original documents are located in Box 66, folder "November 2, 1972 - Clark MacGregor - Presidential Visit to New Mexico" of the Robert Teeter Papers at the Gerald R. Ford Presidential Library.

Copyright Notice

The copyright law of the United States (Title 17, United States Code) governs the making of photocopies or other reproductions of copyrighted material. Gerald Ford donated to the United States of America his copyrights in all of his unpublished writings in National Archives collections. Works prepared by U.S. Government employees as part of their official duties are in the public domain. The copyrights to materials written by other individuals or organizations are presumed to remain with them. If you think any of the information displayed in the PDF is subject to a valid copyright claim, please contact the Gerald R. Ford Presidential Library.

Determined to be an Administrative Marking

By NARA, Date 3 8 10

Committee for the Re-election of the President

MEMORANDUM

November 2, 1972

CONFIDENTIAL/EYES ONLY

MEMORANDUM FOR:

THE HONORABLE CLARK MAC GREGOR

FROM:

ROBERT M. TEETER WIN

SUBJECT:

Presidential Visit to New Mexico

The President received 52%, Humphrey 40% and Wallace 8% of the vote in New Mexico in 1968. The President did well in all parts of the state with the exception of Santa Fe which he lost by a very small margin. New Mexico has gone for the winning Presidential candidate for 15 consecutive elections.

	Nixon	Humphrey	Wallace	Margin
Statewide	52	40	8	· +12
Bernalillo Co. (Albuquerque)	. 55	40	5	+15
Santa Fe Co	48	49	3	- 1

The polls show both the President and Domenici substantially in the lead.

	Nixon	McGovern	<u>Undecided</u>	Margin
9/7 - Domenici	· 56	21	. 23	+35
10/18 "	59	22	19	+37
10/25 "	56	26	18	+30
11/1 "	60	24	16	+36

	•	Domenici	Daniels	Undecided	Margin
9/7'- Domenio	i.	45	30 .	25	+15
10/18 "		46	29	25	+17
10/25 "		49	33	18	+16
11/1 "		50	35	15	+15.

It is highly unlikely that either Domenici or the President will lose.

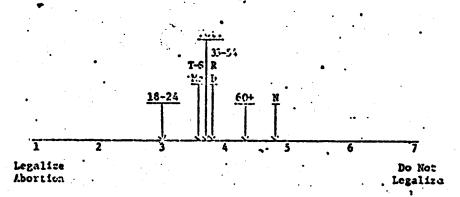


- 2. The margin in favor and opposed to abortion among Catholics is close with slightly more opposed.
- 3. With attitudes as they currently exist; it seems advisable that we avoid the issue. Alternatively it might be helpful for us to moderate our position which might help us with women and younger voters but we should not soften our position to the point where we jeopardize our advantage with some Catholics. Because McGovern's position is more favorable than the President's position with the total electorate, it would not be advisable for us to attack McGovern's position.



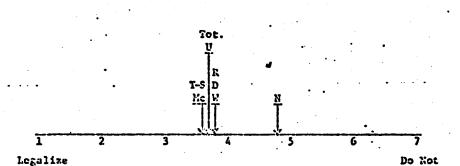






18-24 yra. 35-54 yrs. €0 yrs. + lotal Lepublican Demerat Ticket-Splitter

Catholic Jews Total Republican Democrat Ticket-Splitter




<u>Nc</u>

Forten Unica . Total Republican Democrat . Ticket-Splitter

Black Ethnics Mex.-American Total Republican Democrat .. Ticket-Splitter





Mostion

Legalize Abortion

Abortion

no Not

Legalize

Do Not legalize'

Ligaliza

ATTACIPMENT B

ABORTION

••	Legalize	<u>Neutral</u>	Do Not Legalize
Total	52%	10%	37%
18-24 years	64	9	26
35-54 years	49	10 .	39
60 years + .	40	9	. 49
Catholic	41	10	48
Women	50	9	. 40
Mexican-American	40	11 .	46
Ethnics	47	10	42
Jews	84	4	10
Union (Non-Black)	51	10	38
Blacks	44	9.	46

